

September 13, 2017

WCIRB Report on June 30, 2017 Insurer Experience

WCIRB Report on June 30, 2017 Insurer Experience

The WCIRB has completed its review and analysis of June 30, 2017 experience submitted by insurers. This report is based on data reported to the WCIRB by insurers who wrote almost 100% of the statewide market. In reviewing this information, the following should be noted:

- 1. This report reflects a compilation of individual insurer submissions of accident year and calendar year premium and loss data to the WCIRB. While the individual insurer data submissions are regularly checked for consistency and comparability with other data submitted by the insurer as well as with data submitted by other insurers, the source information underlying each insurer's data submission is not verified by the WCIRB.
- 2. Some of the figures and ratios shown are based on WCIRB actuarial projections of future claim payments using information reported by insurers through June 30, 2017. Although the actuarial methodologies and assumptions upon which these projections are predicated are periodically reviewed by the WCIRB's Actuarial Committee, the actual costs that will ultimately emerge could differ from the amounts projected. Many of these projections will be updated regularly by the WCIRB as more mature information on these claims is reported in subsequent quarters.
- 3. The amounts and ratios shown represent statewide totals based on the amounts reported by insurers writing workers' compensation insurance in California. The results for any individual insurer can differ significantly from the statewide average. An individual insurer's results are related to its underwriting book of business, claims and reserving practices, as well as the nature of its reinsurance arrangements.
- 4. Insurer-reported losses, which are compared in Exhibit 9 to the WCIRB's projections of ultimate losses, include insurers' estimates of incurred but not reported (IBNR) losses that may, in part, reflect allocations of IBNR losses to line of business, state, and accident year, and are on a basis that does not reflect anticipated reinsurance recoveries or employer-paid deductibles. As a result, the amounts shown in Exhibit 9 do not necessarily equate to specific estimates of the adequacy of insurers' reserves for unpaid losses.
- 5. Senate Bill No. 863 (SB 863) increased benefits and provided for a number of structural changes to the California workers' compensation benefit delivery system starting in 2013. Some provisions of SB 863 impact costs on older claims. WCIRB projections of ultimate losses and ultimate loss severities have been adjusted to reflect the impact of SB 863 based on methodologies developed by the WCIRB.
- 6. Beginning with claims incurred on policies incepting on or after July 1, 2010, the cost of medical cost containment programs (MCCP) is reported to the WCIRB as allocated loss adjustment expense (ALAE) rather than as medical loss. As a result, some portion of MCCP costs for accident years 2010 and 2011 has been reported as medical loss and some portion has been reported as ALAE. In order to provide consistent comparisons across years, to the extent appropriate, the amounts and ratios shown represent the combined cost of losses and ALAE. In several other exhibits, in order to facilitate consistent comparison from year to year of medical losses and ALAE, accident year 2010 MCCP costs reported as ALAE have been shifted to medical loss and the estimated amount of accident year 2011 MCCP costs reported as medical loss have been shifted to ALAE.

Exhibits 1 through 9, which summarize the WCIRB's review of reported June 30, 2017 insurer experience, reflect the following information:

• California written premium (gross of deductible credits) for 2016 is approximately \$18.1 billion, which is 3% above the written premium reported for 2015 (Exhibit 1). Written premium for the first half of 2017 is \$9.1 billion, which is 4% below the written premium reported for the first half of 2016.

- The projected industry average charged rate (rates charged by insurers that reflect all rating plan adjustments except deductible credits, retrospective rating plan adjustments, terrorism charges, and policyholder dividends) per \$100 of payroll for policies incepting between January 1, 2017 and June 30, 2017 is \$2.52 (Exhibit 2). This is 5% below the average rate charged for the second six months of 2016 and 16% below the average rate charged for the first six months of 2015.
- The WCIRB projects total ultimate losses and ALAE for accident year 2016 to be approximately \$12.4 billion (Exhibit 3), which is 5% above the projection for accident year 2015 and represents the seventh consecutive year of increasing ultimate losses and ALAE. Total ultimate losses and ALAE projected for 2015 and 2016 as of June 30, 2017 experience are below those projected as of March 31, 2017 experience as a result of lower than projected loss development in the second quarter of 2017.
- The WCIRB projects an ultimate accident year loss and ALAE ratio of 69.1% for accident year 2016 (Exhibit 4). This projection is slightly below the projections for the prior two accident years as well as the projections based on March 31, 2017 experience as a result of favorable loss development experienced in the second quarter of 2017.
- The WCIRB projects an ultimate accident year combined loss and expense ratio of 93% for 2016 (Exhibit 5). Of this ratio, 56% is attributable to the indemnity and medical loss ratio, 19% is attributable to the loss adjustment expense ratio, and 18% is attributable to the other expense ratio. This projection is generally consistent with the ratios for the prior two accident years, which represent the lowest combined ratios since the 2004 through 2006 period.
- The calendar year combined loss and expense ratio for 2016 reported by insurers is 94%, which is below the combined ratios for the last several years (Exhibit 6). The lower combined ratios reported for calendar years 2015 and 2016 are primarily a result of increased premium levels and significant reductions in insurer case reserves in 2015 and 2016.
- The WCIRB projects indemnity claim frequency for accident year 2016 to be 1.0% below the frequency for 2015 but 10% above the frequency for 2009 (Exhibit 7). The frequency increases experienced in 2010 through 2014 are largely attributed to increases in cumulative injury claims, late reported indemnity claims, claims involving injuries to multiple body parts, and claims from the Los Angeles Basin area. 2015 and 2016 represent the first consecutive years of projected indemnity claim frequency decline since before the Great Recession. The projected indemnity claim frequency for the first half of 2017 is approximately 3% higher than that for 2016.
- The WCIRB projects the average cost (or "severity") of a 2016 indemnity claim to be approximately \$80,900, which is 3% higher than the projected severity for 2015 and 8% higher than that for 2013 (Exhibit 8.1).
- The WCIRB projects that the average indemnity cost of a 2016 indemnity claim is 16% higher than that for 2012, primarily a result of SB 863 increases to permanent disability benefits effective in 2013 and 2014 and wage inflation impacting average indemnity benefit levels (Exhibit 8.2). The projected average medical cost of a 2016 indemnity claim is 4% above that for 2015, which represents the first significant increase in average medical costs following several years of flat to declining medical severities resulting from the medical cost savings arising from SB 863 (Exhibit 8.3). The projected average ALAE cost of a 2016 indemnity claim, excluding MCCP costs, is 3% above that of 2015 and 13% above that of 2012 (Exhibit 8.4).
- The WCIRB currently projects the total statewide ultimate losses on all injuries that occurred on or before December 31, 2016 is approximately \$3.3 billion less than the amounts reported by insurers (Exhibit 9).

California Workers' Compensation Written Premium

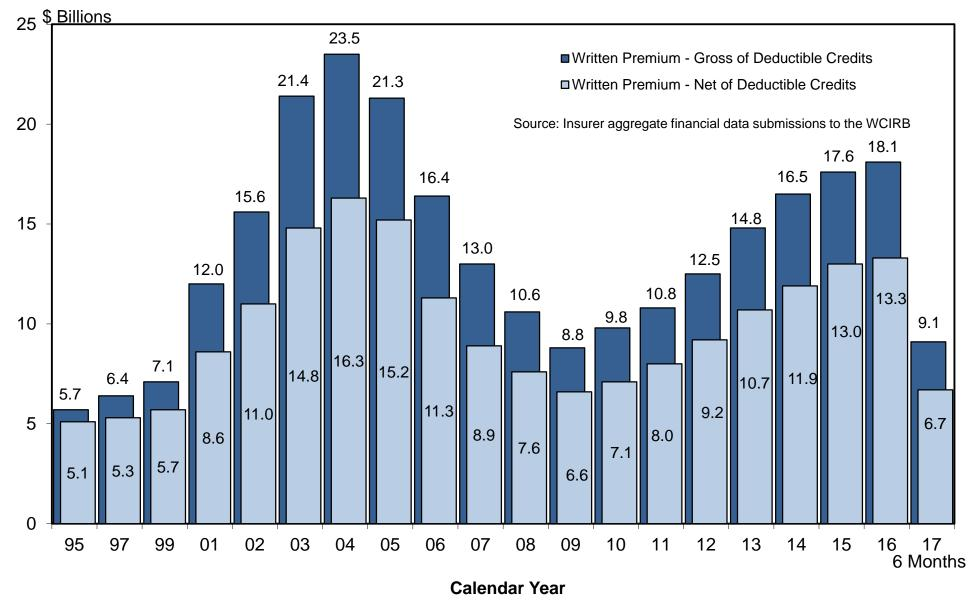
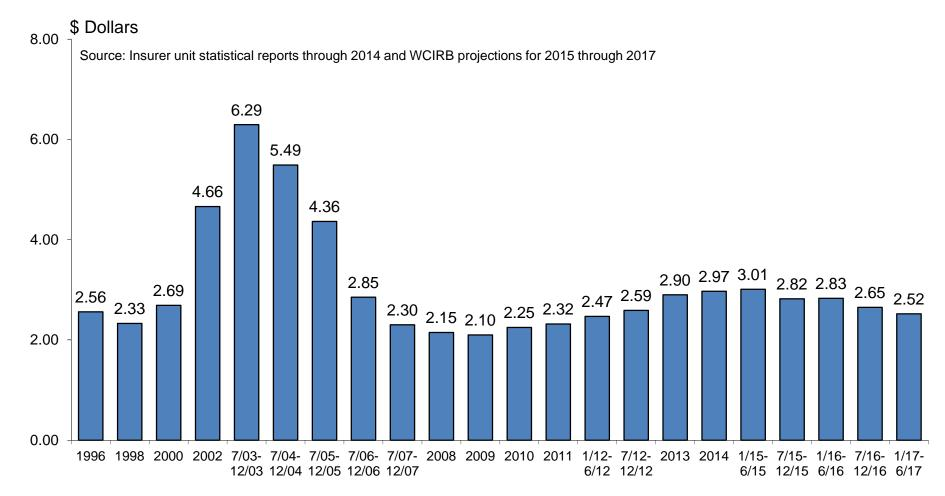




Exhibit 1

California Workers' Compensation Industry Average Charged Rate per \$100 of Payroll



Policy Effective Period



California Workers' Compensation **Projected Ultimate Losses and ALAE** by Accident Year

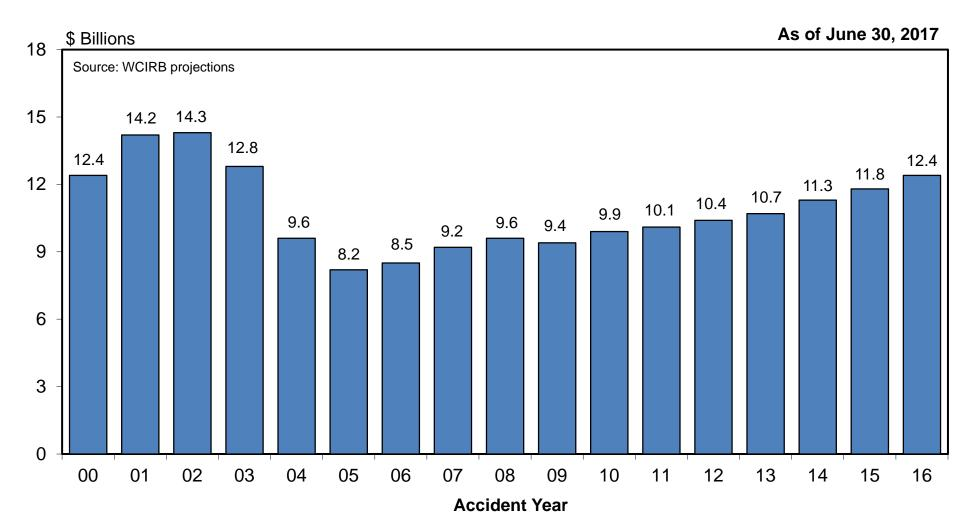
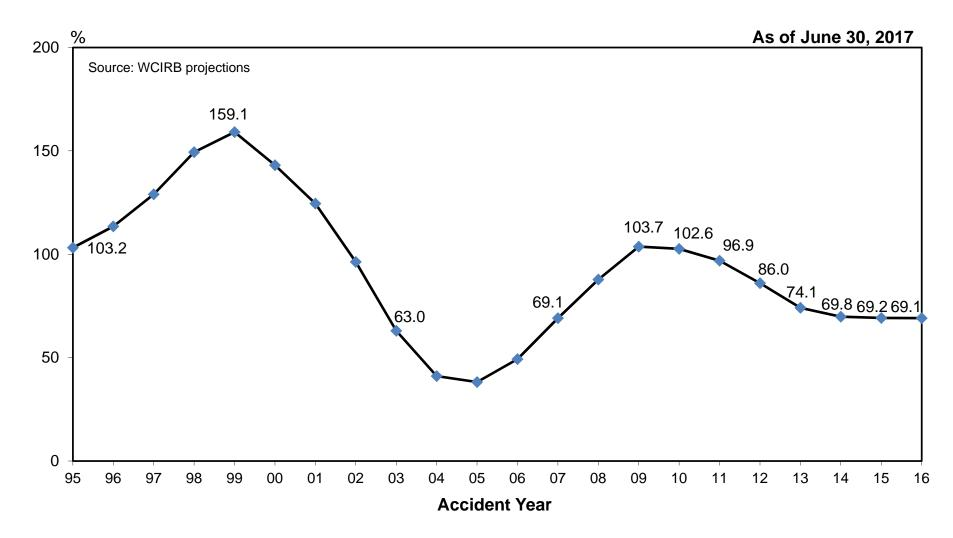




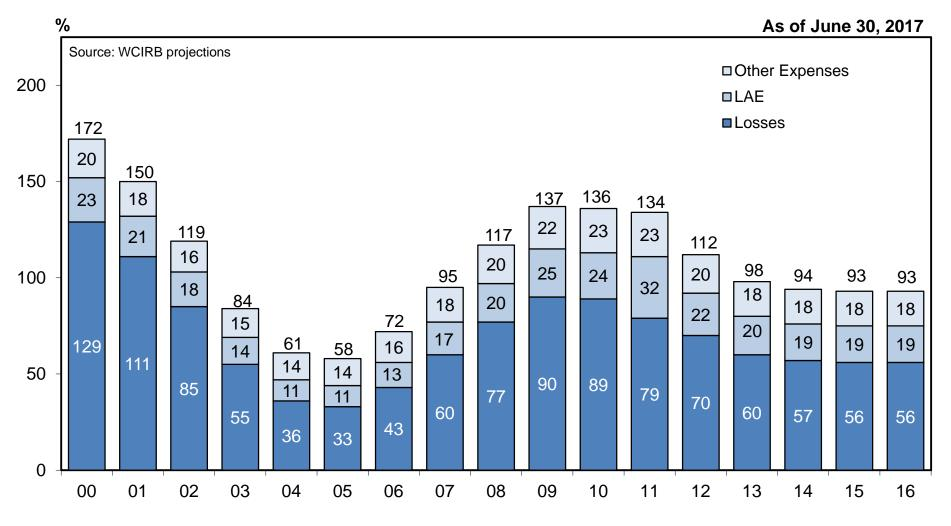
Exhibit 3

California Workers' Compensation **Projected Ultimate Accident Year Loss and ALAE Ratios**





California Workers' Compensation **Projected Accident Year Combined Loss and Expense Ratios***

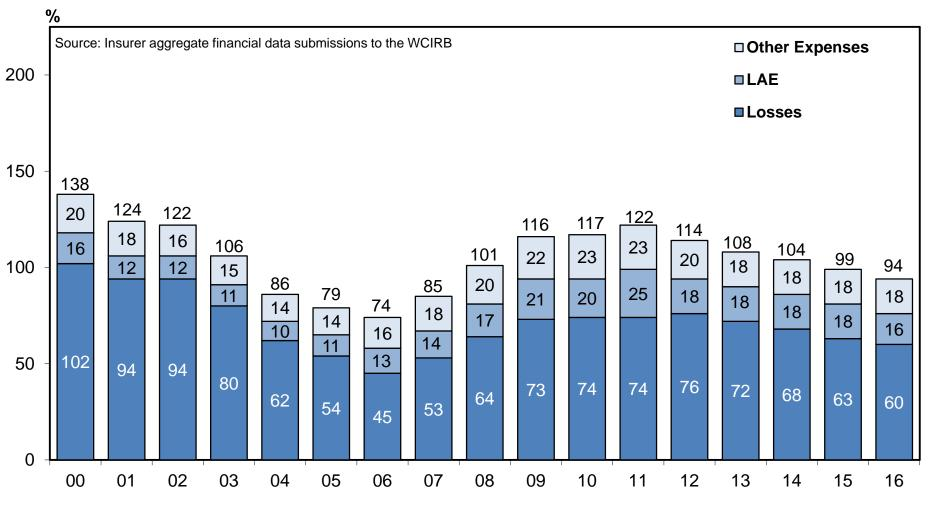


Accident Year

* The cost of medical cost containment programs is reflected in LAE for accident years 2011 and subsequent. It is reflected in losses for all other accident years.



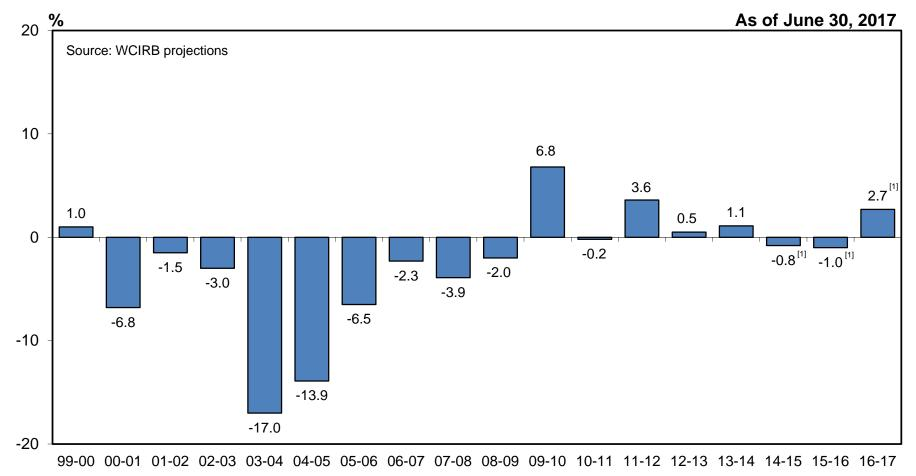
California Workers' Compensation Calendar Year Combined Loss and Expense Ratios



Calendar Year



California Workers' Compensation **Projected Percentage Change in Indemnity Claim Frequency by Accident Year**

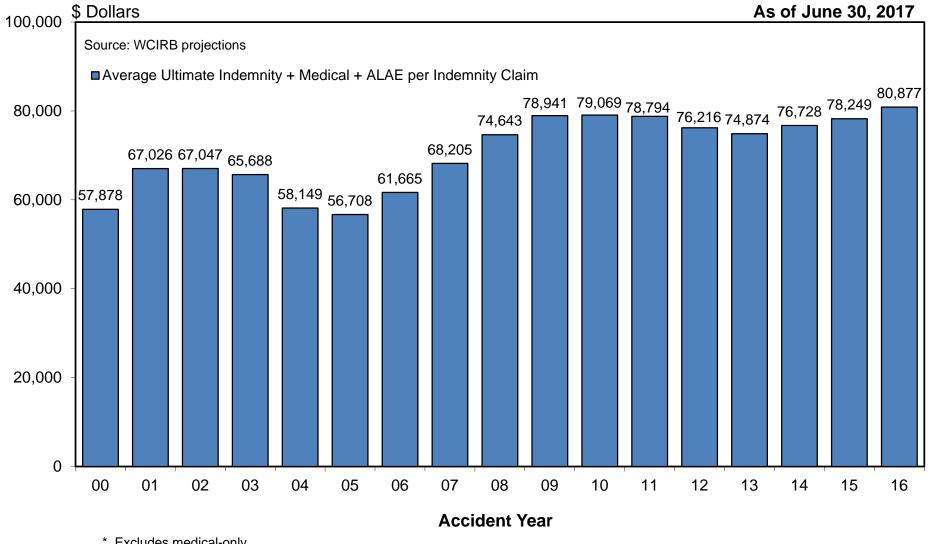


Accident Year

⁽¹⁾ The 2014-2015 estimate is based on partial year unit statistical data. The 2015-2016 and 2016-2017 estimates are based on a comparison of claim counts based on WCIRB accident year experience as of June 30, 2017 relative to the estimated change in statewide employment. Prior years are based on unit statistical data.



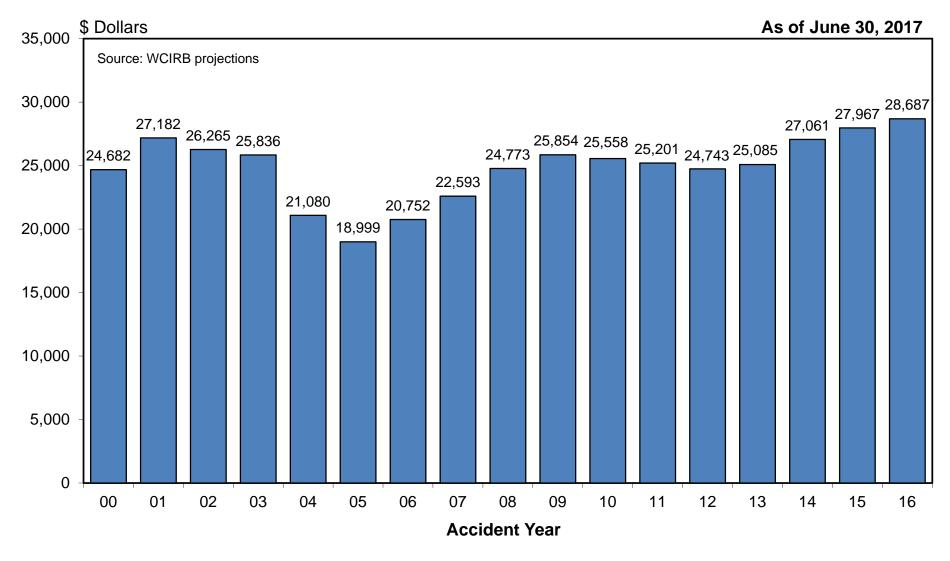
California Workers' Compensation Projected Ultimate Total Loss* and ALAE per Indemnity Claim



Excludes medical-only.



California Workers' Compensation **Projected Ultimate Indemnity per Indemnity Claim**

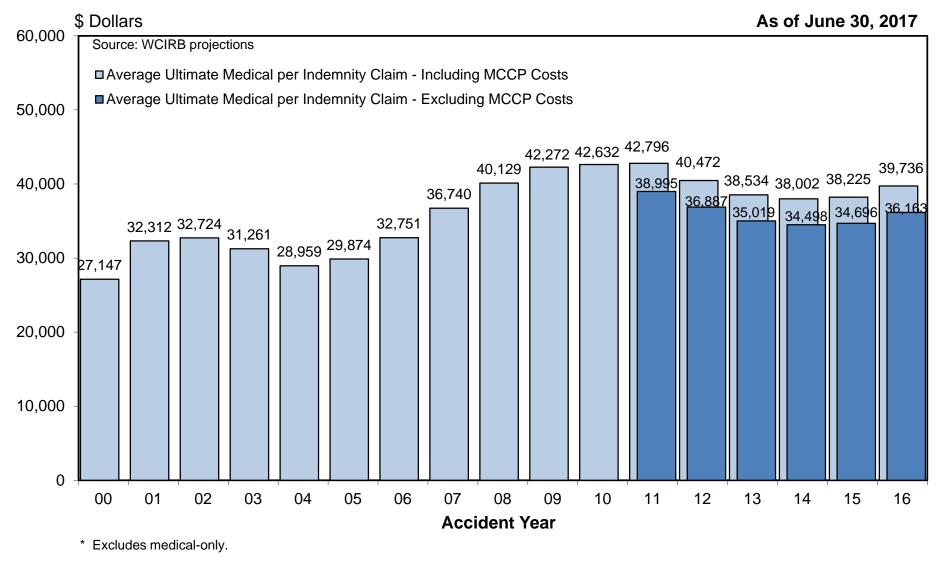


California®

rusted Integra

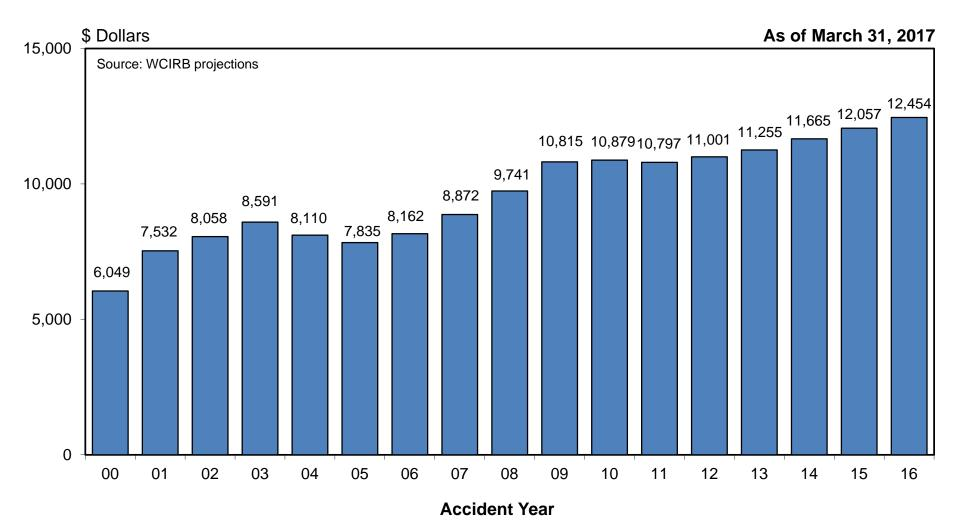
Exhibit 8.2

California Workers' Compensation Projected Ultimate Medical* per Indemnity Claim





California Workers' Compensation **Projected Ultimate ALAE per Indemnity Claim*** (Excluding MCCP Costs)

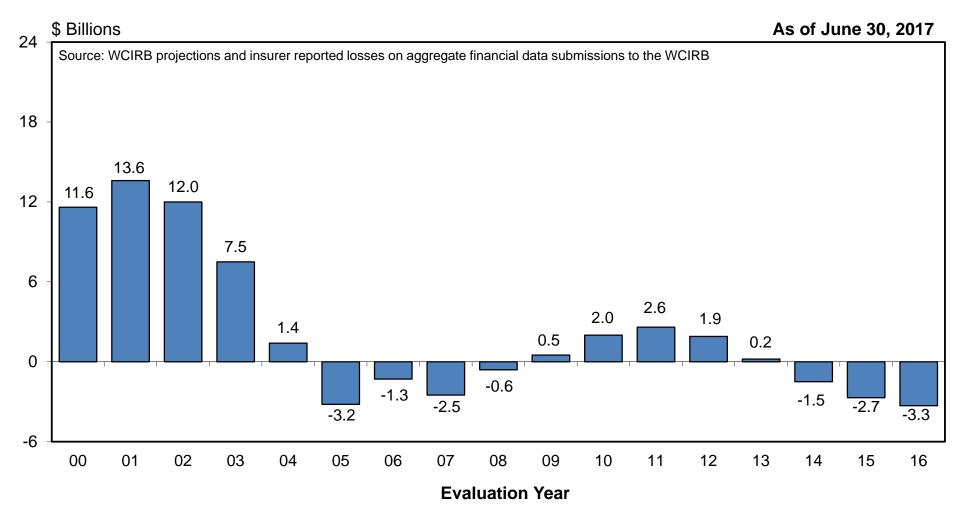


California®

* Based on data submitted by private insurers only.



California Workers' Compensation **Projected Ultimate Losses Less Reported Losses at Successive December 31 Evaluations**



Note: The cost of medical cost containment programs is excluded from losses for accident years 2011 and subsequent and included in losses for all other accident years.



Notice

This Report on June 30, 2017 Insurer Experience (Report) was developed by the Workers' Compensation Insurance Rating Bureau of California (WCIRB) for the convenience of its users. The WCIRB has made reasonable efforts to ensure the accuracy of this Report. You must make an independent assessment regarding the use of this Report based upon your particular facts and circumstances.

© 2017 Workers' Compensation Insurance Rating Bureau of California. All rights reserved.

No part of this work may be reproduced or transmitted in any form or by any means, electronic or mechanical, including, without limitation, photocopying and recording, or by any information storage or retrieval system without the prior written permission of the Workers' Compensation Insurance Rating Bureau of California (WCIRB), unless such copying is expressly permitted in this copyright notice or by federal copyright law. No copyright is claimed in the text of statutes and regulations quoted within this work.

Each WCIRB member company, including any registered third party entities, (Company) is authorized to reproduce any part of this work solely for the following purposes in connection with the transaction of workers' compensation insurance: (1) as necessary in connection with Company's required filings with the California Department of Insurance; (2) to incorporate portions of this work, as necessary, into Company manuals distributed at no charge only to Company employees; and (3) to the extent reasonably necessary for the training of Company personnel. Each Company and all agents and brokers licensed to transact workers' compensation insurance in the state of California are authorized to physically reproduce any part of this work for issuance to a prospective or current policyholder upon request at no charge solely for the purpose of transacting workers' compensation insurance and for no other purpose. This reproduction right does not include the right to make any part of this work available on any website or on any form of social media.

Workers' Compensation Insurance Rating Bureau of California, WCIRB, WCIRB California, WCIRB Connect, WCIRB Inquiry, X-Mod Direct, WCIRB Comp Essentials, eSCAD and the WCIRB California logo (WCIRB Marks) are registered trademarks or service marks of the WCIRB. WCIRB Marks may not be displayed or used in any manner without the WCIRB's prior written permission. Any permitted copying of this work must maintain any and all trademarks and/or service marks on all copies.

To seek permission to use any of the WCIRB Marks or any copyrighted material, please contact the WCIRB at customerservice@wcirb.com.

888.229.2474 (CA-WCIRB) www.wcirb.com Twitter: @WCIRB

